CHEMICAL AND SPECTRAL CHARACTERIZATIONS FOR SOME LIGNIN PRODUCTS

CARACTERIZĂRI CHIMICE ȘI SPECTRALE ALE UNOR PRODUSE LIGNINICE

UNGUREANU Elena¹, JITĂREANU Doina¹, TROFIN Alina¹, SANDU Tatiana¹, POPA V.I.² e-mail: eungureanu@uaiasi.ro

Abstract. Lignin derivative (the commercial product - Protobind 1000) offered by the Granit Recherche Developement S.A. company, Lausanne-Schwitzerland was synthesized from annual plants. The present study's aim was to modify commercial lignins by the reaction of hydroxymethylation (produced in alkaline medium) and epoxydation (reaction with epichlorohydrin was performed in basic catalysis, aiming at increase the functionality) and to characterize the lignin derivatives chemical, spectral (⁴H NMR) and thermogravimetric analysis (TG). Studies have revealed some functional changes related to the difference in reactivity and reaction conditions.

Key words: Protobind 1000, lignin, hydroxymethylation, epoxydation, spectral and thermogravimetric analysis.

Rezumat. Lignina derivativă (produsul comercial Protobind 1000) oferită de firma Granit Recherche Developement S.A. Lausanne-Elveția a fost sintetizată din plante anuale. Scopul prezentului studiu este a de a modifica ligninele comerciale prin reacția de hidroximetilare (produsă în mediul alcalin) și epoxidare (reacție cu epiclorhidrina în cataliza bazică ce crește funcționalitatea) și de a caracteriza derivații ligninici prin analize chimice, spectrale (¹H RMN) și termogravimetrice (TG). Studiile au relevat unele modificări funcționale legate de diferența de reactivitate și condițiile de reacție. **Cuvinte cheie:** Protobind 1000, lignină, hidroximetilare, epoxidare, analize termogravimetrice și spectrale.

INTRODUCTION

Globally, lignin is regarded as a raw material with high recovery potential, accessible from renewable sources, with low costs and a negligible pollution degree (Popa 1983; Ungureanu, 2011). The reactivity of lignin is determined by its particular structure in which specific functional groups are identified, as well as structural modifications induced by methods used for its separation from wood (Davison *et al*, 2006).

It is known that lignin has a very complex structure, which varies

¹ University of Agricultural Sciences and Veterinary Medicine of Iaşi, Romania

² "Gheorghe Asachi" Technical University of Iași, Romania

depending on the plant species, separation method and modification reactions that may induce particular characteristics. Regarding functional groups lignin presents at least three base functional groups in its structure: methoxylic, hydroxylic (alcoholic and phenolic) and the lateral propanic chain. Alongside these functional groups, in lesser amounts, there can be found carbonylic groups (approximate 1 group of CO at 5 C9 units), most of the times, fixated at the lateral chain. In some cases, the presence of carboxylic groups into the lignin can be noticed under the form of phenol carboxylic acids or of some small quantities of lactonic groups (Hoareau *et al*, 2004; Ungureanu *et al.*, 2009).

Lignin modification through hydroxymethylation and epoxydation offers possibilities of developing its functionality and this allows the extension of the application area for the synthesized derivatives (Căpraru *et al*, 2009).

Taking into account all these aspects, the objectives of this study are the modification of some lignin's from annual plants through a reaction of hydroxymethylation produced in an alkaline medium in the presence of formic aldehyde and of epoxydation effected out in an alkaline medium in the presence of epichlorhydrin and the characterization of lignin derivatives from a chemical, spectral (¹H NMR) and thermogravimetric methods.

MATERIAL AND METHOD

The following materials have been used:

- Protobind 1000 (Pb1000), commercial lignin offered by Granit Recherché Dévelopement Switzerland, with the following chemical characteristics presented in Table 1; Table 1

Characteristics	Protobind 1000					
Solide, %	97.5-98.6					
Ash, %	1.4-1.8					
pH (10 % dispersion)	~ 3.5					
Densitatea, g/mL	~ 0.3					
Aromatic OH, mmole/g	1.8-1.9					
COOH, mmole/g	2.1-2.3					
T softening, °C	~ 200					
Solubility in furfuryl alcohol, %	40.1					
Solubility in aqueous alkali, %	94					

The characteristics Protobind 1000

- Formic aldehyde (37 %);

- Dimetil sulfoxid (DMSO);

NaOH solution 0.1 N;

Epichlorhydrin;

Work procedure:

The hydroxymethylation reaction

The method used in the hydroxymethylation of the three lignin products was performed in a basic medium, in the presence of formic aldehyde (37 %), according to the technical literature (Ungureanu, 2011).

Determination of total hydroxyl groups

The total OH groups content was determined by chemical method with acetic anhidryde in pyridine medium and from FT-IR spectral analysis. The Ar-OH group's content was determined by a UV-VIS method.

The epoxidation reaction

The epoxydation method achieved in a basic medium in the presence of epichlorhydrin through which the three types of lignin studied have been modified has been effected out according to the technical literature (Ungureanu, 2011).

Epoxydation index

Determination of the epoxy group was effected out by HCl addition on the epoxy group and titration of the acid excess with NaOH solution 0.1 N.

Proton nuclear magnetic resonance spectroscopy (¹ H NMR)

Nuclear magnetic resonance (NMR) offers the richest and most complete information on the structure of organic compounds. For this purpose it was used a Bruker Avance DRX 400 MHz spectrometer.

Process: For investigation was necessary lignin acetylation and derivatives for a better dissolution in DMSO-d6. To obtain a "good" spectrum it is required to have concentrations of about 0.2 mmol/mL. Spectra processing was performed with a specialized program from SpectraManager series.

Thermogravimetry

The thermal analysis was performed using the METTLER TOLEDO derivatograph in N_2 atmosphere with a flow of 20mL/min and a heating rate of 15°C/min, in the temperature range 25-800 °C and sample mass of 4 ÷ 6 mg.

RESULTS AND DISCUSSIONS

During the reaction of hydroxymethylation performed for lignin, the reaction conditions have been varied (50°C temperature, 90°C respectively, reaction duration of three hours and pH 10.5, pH 12 respectively) in order to obtain highly functionals product.

The content of functional groups was determined according to the methods presented by different research groups. The other methods applied for chemical characterization were: the determination of carboxylic groups and of the metoxyl groups, the determination aromatic hydroxyl groups, the calculation of the fenolic groups/aliphatic groups' ratio, as well as, the determination siringyl/guaiacyl unit's ratio (\tilde{S}/G).

Table 2

Sample	т, ^о С	рН	OH total groups	Ar-OH groups	OCH₃ groups	Ak/Ar ratio	C=O groups	S/G ratio
	-	-	1.11	0.89	1.05	1.17	0.89	0.83
D 1 (000	90	12.0	1.23	0.98	1.15	1.27	0.95	0.96
Pb 1000	90	10.5	1.15	0.98	1.13	1.20	0.91	0.96
	50	10.5	1.14	0.98	1.12	1.22	0.95	0.96
	50	12	1.16	0.99	1.14	1.21	0.94	0.96

The content of functional groups of modified and unmodified lignins

The information obtained has allowed the determination from this point of view of the optimal reaction conditions, namely: 90°C temperature, pH 10.5 and the reaction duration of three hours (Table 2).

The lignin obtained in optimal conditions there was characterized from the point of view spectral and thermogravimetric. As a consequence of the thermal analyses, it can be noticed that the modified product has a higher degradation temperature in the third stage, compared to the unmodified sample. (Table 3).

Samples	Degradation stage	T _i (°C)	T _{max} (°C)	T _f (°C)	Mass losses (%)
	Ι	52	77	106	3.31
Pb1000	II	229	267	330	17.05
		330	383	532	42.47
	I	64	83	122	4.71
Pb1000H	II	244	264	341	14.03
		341	379	523	34.28

Characteristics of the thermal degradation process of the lignin derivatives

(Ti - initial temperature at which the degradation starts; Tmax – temperature corresponding to the maximum rate of degradation, Tf –final temperature şi W – mass losses %).

The characterization of the lignin has been achieved by monitoring the influence of temperature (50° C and 70° C respectively), the mass ratio between the lignin (L) and NaOH (L:NaOH = 1:3 and 1:6) and the reaction duration (3, 5 and 7 hours respectively). It can be noticed from table 4 that the best results can be obtained when the reaction is achieved at 70° C, for a L:NaOH=1:3 ratio and a three-hour reaction duration, appreciated as being *optimal reaction* conditions. The reaction yield was included in the 50-90 % interval, related to the mass of the reactants and it differs according to the type of sublayer and the purification degree after washing the derivatives. It can also be noticed that along with the temperature increase and the reaction duration, from 3 to 7 hours, appear a decrease of the epoxydation number.

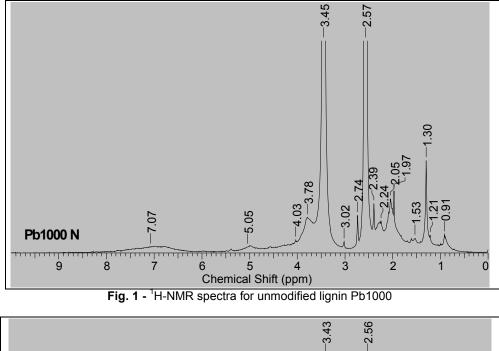
7	able	4
1	able	Τ.

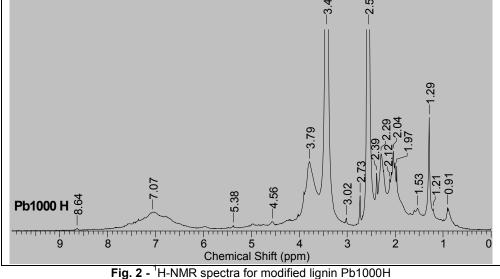
Sample	T, ⁰C	L:NaOH (w/w)	t, h	CE, %		η,	U,	Ash	Const.
				f.sol.	f.liq.	%	%	%	f.liq, %
	70	1:6	3	1.14	0.20	61	6.22	9.62	15.8
Pb1000E	70	1:3	3	1.62	0.61	62	4.36	0.98	17.4
	50	1:3	3	1.52	0.4	52	4.8	4.90	12.3
	70	1:3	5	1.32	0.52	60	5.12	3.21	11.32
	70	1:3	7	1.54	0.36	58	4.87	5.65	13.50

Characteristics of the modified lignin's by epoxydation

For characterization by ¹H-NMR spectroscopy the lignin was subjected to acetylation to aid dissolution in DMSO-d6. In figures 1 and 2 are shown the ¹H-

NMR spectra for Pb1000 lignin unmodified (Pb1000N) and hydroxymethylation (Pb1000H), and the results were interpreted using literature data. The spectrum recorded for the two lignins weak signals in the aromatic domain at 8.64 ppm and the methoxyl groups.





Signals from 9.08-7 ppm confirms the presence of epoxy groups in lignin structure. Also stands out the signals of methoxyl and acetyl groups, more intense in the spectra of epoxidised lignin (Fig. 3).



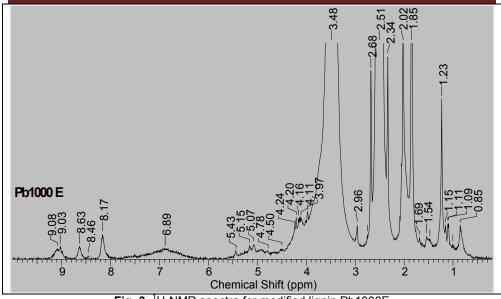


Fig. 3. ¹H-NMR spectra for modified lignin Pb1000E

CONCLUSIONS

1. The ¹H-NMR spectroscopy shows the change of functionality for lignin as a result of hydroxymethylation and epoxydation reaction.

2. The thermogravimetric analyses have proved that thermal degradation occurs in two and three stages respectively, according to the type and the degree of modification of the products tested but the hydroxymethylated /epoxydated derivatives have a higher thermostability, compared to the unmodified lignin.

REFERENCES

- 1. Căpraru Adina-Mirela, Ungureanu Elena, Popa, V.I., 2009 Aspects concerning some biocides systems based on natural aromatic compounds aromatic compounds and their copper complexes, Fibre and Pulping Chemistry, Oslo, Norway, p. 50-54.
- Davison B.H., Drescher S.R., Tuskan G.A., Davis M. F., Nghiem N. P., 2006 Variation of S/G ratio and lignin content in a Populus family influences the release of xylose by dilute acid hydrolysis, Appl. Biochem. Biotechnol., 42:129–132.
- 3.Hoareau W., Trindade W. G., Siegmund B., Castellan A., Frollini E., 2004 Sugar cane bagasse and curaua lignins oxidized by chlorine dioxide and reacted with furfuryl alcohol: characterization and stability, Polym. Degrad. Stab., p. 86.
- 4. Popa V.I., 1983 Tehnologii de valorificare a ligninei, Ed. Inst.Polith.laşi, p. 98.
- 5. Ungureanu Elena, 2011 Lignina, polimer natural aromatic cu ridicat potențial de valorificare, Ed. PIM, Iași, p. 112.
- 6. Ungureanu Elena, Ungureanu O., Căpraru Adina-Mirela, Popa, V.I., 2009 The chemical modification and the characterization the straw lignin, Cell. Chem. and Technol., 43 (7-8): 263-269.